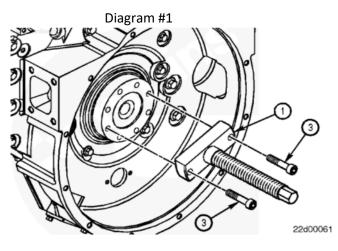
## **TECHNICAL SERVICE BULLETIN**

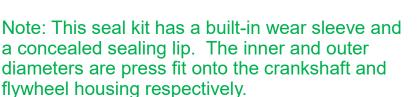
Part #:	RMS-06122019	Engine:	5.9L Rear Gear Train Housing
Date:	10/31/2013	Title:	Rear Gear Train Rear Main Seal Installation Instructions

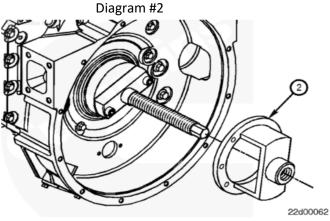
## Note: For 5.9L Rear Geartrain engines, the use of rear crankshaft seal installation kit, part number 4890833, is required.

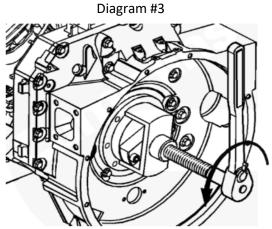
- 1) Attach the portion of the Cummins tool #3164660 to the rear of the crankshaft as see in in Diagram #1.
- 2) Thread the installation tool onto the threaded shaft as seen in Diagram #2.

3) Hold the installation tool while turning the threaded shaft counterclockwise until the tool contacts the flywheel housing. (Refer to your Cummins installation manual.)









V 1 TD 10/23/2020

22d00068

PAGE 1 OF 1